

# Cree® PLCC4 3 in 1 RGB SMD LED CLMVB-FKA



#### **PRODUCT DESCRIPTION**

The CLMVB-FKA full-color RGB LED offers a high-intensity light output and a wide viewing angle. The compact 2mm x 2mm package allows for a very high resolution screen and is designed to work in a wide array of environmental conditions. Cree PLCC full-color RGB LEDs are suited for indoor video screen, decorative lighting and amusement applications.

#### **FEATURES**

- Size (mm):2.0x 2.0
- Dominant Wavelength: Red (619 - 624nm) Green (520 - 540nm) Blue (460 - 480nm)
- Luminous Intensity (mcd)
   Red (224 450)@ 20mA
   Green (180 450)@10mA
   Blue (56 140)@ 10mA
- Lead-Free
- RoHS Compliant

# **APPLICATIONS**

- Full-Color Video Screen
- Decorative lighting
- Amusement



# ABSOLUTE MAXIMUM RATINGS $(T_A = 25^{\circ}C)$

Thomas	Combal	Ab	IIia		
Items	Symbol	R	G	В	Unit
Forward Current Note 1	$I_{\scriptscriptstyle{F}}$	25 17		17	mA
Peak Forward Current Note 2	$I_{_{FP}}$	100	70	70	mA
Reverse Voltage	$V_R$	5 5		5	V
Power Dissipation	$P_{_{D}}$	65 65		65	mW
Operation Temperature	$T_{opr}$	-40 ~ +100			°C
Storage Temperature	$T_{stg}$	-40 ~ +100			°C
Junction Temperature	T,	110 110 110		°C	
Junction/ambient 1 chip on	R <sub>THJA</sub>	450 400		450	°C/W
Junction/solder point 1 chip on	R <sub>THJS</sub>	300 280 300		°C/W	

**Note:** 1. Single-color light.

2. Pulse width  $\leq 0.1$  msec, duty  $\leq 1/10$ .

# TYPICAL ELECTRICAL & OPTICAL CHARACTERISTICS $(T_A = 25^{\circ}C)$

Chamatanistica	Condition	Comphal		Unit			
Characteristics	Condition	Symbol	R	G	В	Unit	
Dominant Wavelength	$I_F = 20 \text{ mA(R)}$ $I_F = 10 \text{ mA(B.G)}$	$\lambda_{\scriptscriptstyle DOM}$	619~624	520~540	460~480	nm	
Spectral bandwidth at 50% $I_{\text{\tiny REL}}$ max	$I_F = 20 \text{ mA(R)}$ $I_F = 10 \text{ mA(B.G)}$	Δλ	24	38	28	nm	
Campand Valtage	$I_F = 20 \text{ mA(R)}$	$V_{F(avg)}$	2.0	3.0	3.0	V	
Forward Voltage	$I_F = 10 \text{ mA}(\dot{B}.\dot{G})$	$V_{F(max)}$	2.6	3.8	3.8	V	
Lunain aug Tahanaihu	$I_{\scriptscriptstyle F} = 20 \text{ mA(R)}$	$I_{V(min)}$	224	180	56	mcd	
Luminous Intensity	$I_F = 10 \text{ mA(B.G)}$	$I_{V(avg)}$	280	260	81	mcd	
Reverse Current (max)	$V_R = 5 V$	$I_R$	10	10	10	μA	



# INTENSITY BIN LIMIT (RED $I_F = 20 \text{ mA,GREEN } \& \text{ BLUE } I_F = 10 \text{ mA}$ )

## Red

Bin Code	Min.(mcd)	Max.(mcd)
F	224	280
de	252	318
G	280	355
fg	318	403
Н	355	450

#### Green

Bin Code	Min.(mcd)	Max.(mcd)
Е	180	224
bc	202	252
F	224	280
de	252	318
G	280	355
fg	318	403
Н	355	450

## Blue

Bin Code	Min.(mcd)	Max.(mcd)
L	56	71
3c3b	64	81
А	71	90
3a4	81	101
В	90	112
56	101	126
С	112	140

Tolerance of measurement of luminous intensity is  $\pm 10\%$ .

# COLOR BIN LIMIT (RED $I_F = 20 \text{ mA,GREEN } \& \text{ BLUE } I_F = 10 \text{ mA}$ )

Red

Bin Code	Min.(nm)	Max.(nm)
RB	619	624

Green

Bin Code	Min.(nm)	Max.(nm)
G7	520	525
G23	522.5	527.5
G8	525	530
G45	527.5	532.5
G9	530	535
G67	532.5	537.5
Ga	535	540

Blue

Bin Code	Min.(nm)	Max.(nm)
В3	460	465
B23	462.5	467.5
B4	465	470
B45	467.5	472.5
B5	470	475
B67	472.5	477.5
В6	475	480

Tolerance of measurement of dominant wavelength is  $\pm 1$  nm.



#### **ORDER CODE TABLE\***

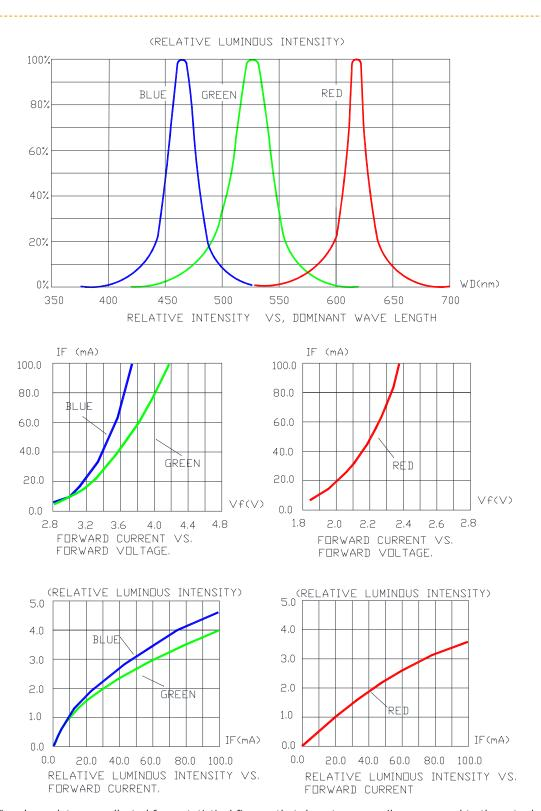
		Luminous Intensity (mcd)		Dominant Wavelength (nm)				
Kit Number	Color	Min.	Max.	Color Bin	Min. (nm)	Color Bin	Max. (nm)	Package
	Red	224	450	RB	619	RB	624	Reel
CLMVB-FKA-CFHEHLCBB7a363	Green	180	450	G7	520	Ga	540	Reel
	Blue	56	140	В3	460	В6	480	Reel
	Red	Any 1 Intensity bin from F(224) - G(355)		RB	619	RB	624	Reel
CLMVB-FKA-CF1E1L1BB7D3D3	Green	Any 1 Intensity bin from E(180) - G(355)		Any 1 hue bin from G7(520) - Ga(540)			Reel	
	Blue	Any 1 Intensity bin from L(56) - B(112)		Any 1 h	ue bin from	B3(460) -	B6(480)	Reel
	Red	Any 1 Intensity bin from G(355) - H(450)		RB	619	RB	624	Reel
CLMVB-FKA-CG1F1A1BB8C3C3	Green	Any 1 Intensity bin from F(224) - H(450)		Any 1 h	ue bin from	G8(525) -	Ga(540)	Reel
	Blue	Any 1 Intensity bin from A(71) - C(140)		Any 1 h	ue bin from	B3(460) -	B5(475)	Reel

#### Notes:

- 1. The above kit numbers represent the order codes which include multiple intensity-bin and color-bin codes. Only one intensity-bin code and one color-bin code will be shipped on each reel. Single intensity-bin code and single color-bin code will be orderable in certain quantities.
- 2. For example, any 1 intensity-bin from F H means only 1 intensity-bin (F or de or G or fg or H) will be shipped by Cree.
- 3. For example, any 1 color-bin from G7 Ga means only 1 color-bin (G7 or or G23 or G8 or G45 or G9 or G67 or Ga) will be shipped by Cree.
- 4. Please refer to the "Cree LED Lamp Reliability Test Standards" document for reliability test conditions.
- 5. Please refer to the "Cree LED Lamp Soldering & Handling" document for information about how to use this LED product safely.



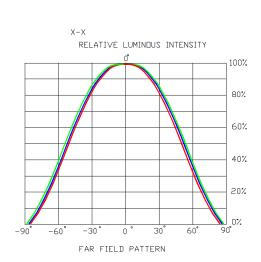
#### **GRAPHS**

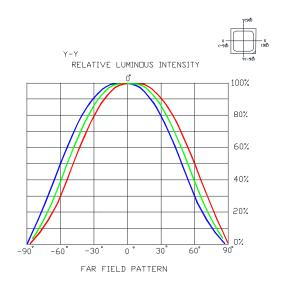


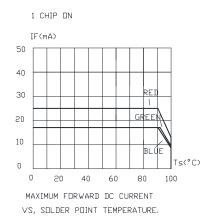
The above data are collected from statistical figures that do not necessarily correspond to the actual parameters of each single LED. Hence, these data will be changed without further notice.

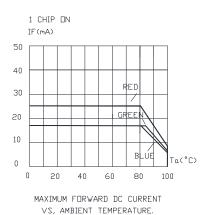


## **GRAPHS**







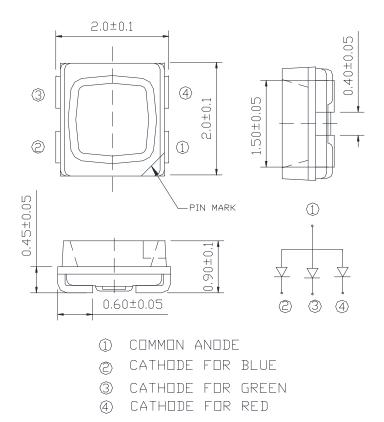


The above data are collected from statistical figures that do not necessarily correspond to the actual parameters of each single LED. Hence, these data will be changed without further notice.



#### **MECHANICAL DIMENSIONS**

All dimensions are in mm.



# **NOTES**

#### RoHS Compliance

The levels of environmentally sensitive, persistent biologically toxic (PBT), persistent organic pollutants (POP), or otherwise restricted materials in this product are below the maximum concentration values (also referred to as the threshold limits) permitted for such substances, or are used in an exempted application, in accordance with EU Directive 2002/95/EC on the restriction of the use of certain hazardous substances in electrical and electronic equipment (RoHS), as amended through April 21, 2006.

## Vision Advisory Claim

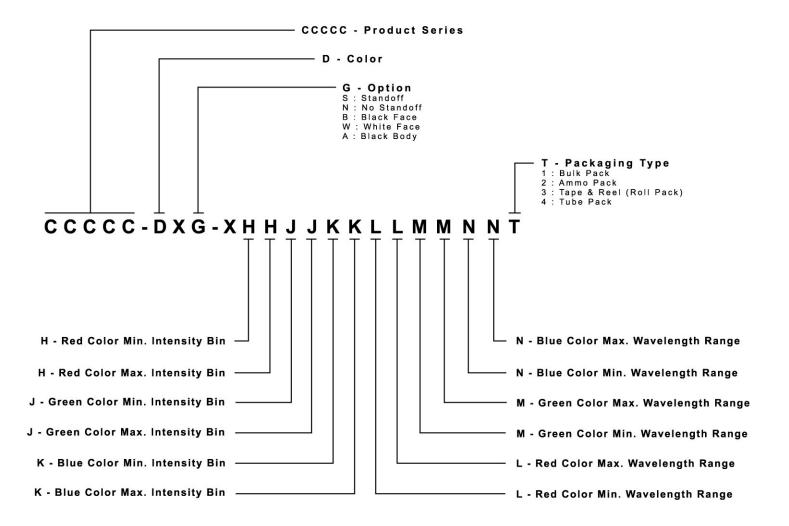
Users should be cautioned not to stare at the light of this LED product. The bright light can damage the eye.



#### KIT NUMBER SYSTEM

Cree LED lamps are tested and sorted into performance bins. A bin is specified by ranges of color, forward voltage, and brightness. Sorted LEDs are packaged for shipping in various convenient options. Please refer to the "Cree LED Lamp Packaging Standard" document for more information about shipping and packaging options.

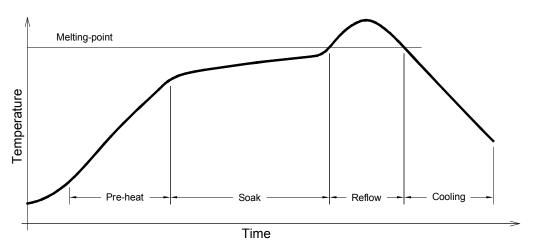
Cree LEDs are sold by order codes in combinations of bins called kits. Order codes are configured in the following manner:





# **REFLOW SOLDERING**

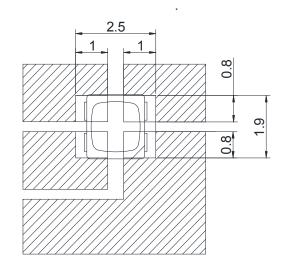
- The CLMVB-FKA is rated as a MSL 5a product.
- After opening the sealed bag, the SMD LED must be stored under the condition<30°C and<60%RH. Under these conditions, the SMD LEDs must be used (subject to reflow) within 24 hours after bag opening, and baking 24-hour/80°C is required when exceeding 24 hours.
- Note that baking must only be done once.
- The temperature profile is as below.



Soldering pad:

# Use only with CLMVB-FKA

Solder
Average ramp-up rate = 4°C/s max
Preheat temperature = 150°C ~200°C
Preheat time = 120s max
Ramp-down rate = 6°C/s max
Peak temperature = 235°C max
Time within 5°C of actual Peak Temperature = 10s max
Duration above 217°C is 45s max





# **PACKAGING**

- The boxes are not water resistant and they must be kept away from water and moisture.
- The LEDs are packed in cardboard boxes after packaging in normal or anti-electrostatic bags.
- Cardboard boxes will be used to protect the LEDs from mechanical shocks during transportation.
- The reel pack is applied in SMD LED.
- Max 12800 pcs per reel.

